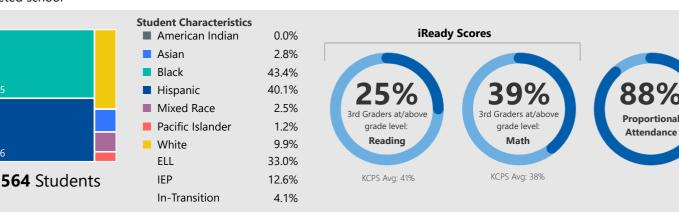


2018-19 school year Targeted school

J. A. Rogers Elementary



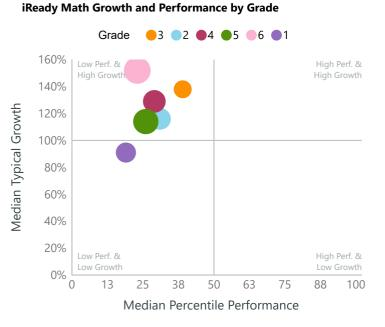


Academic Success

226

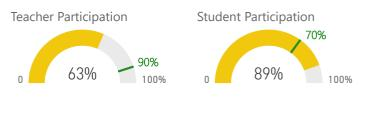
iReady Reading Growth and Performance by Grade





School Climate

The KCPS Stakeholder Survey allows students in grades 3-12 and all teachers to share their perspectives on essential conditions for learning. School participation in this survey is critical.



Discipline



OSS Per Capita

Number of OS suspensions per 100 students.

. .



Student Mobility

Churn Rate

65.9 Number of transfers in or out per 100 students

enrolled.

ers in Students enrolled in Idents building for entire school year.

Non-OSS Students

96%

Students who were not

OS suspended during

the school year.

Stable Students

57%

Student Attendance

Proportional Attendance

Weighted measure based on student hours with a 90/90 target.

Chronic Absenteeism

Students who miss 10% or more of enrolled school days per year.

