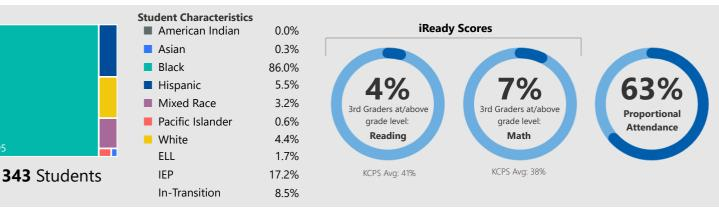


2018-19 school year Comprehensive school

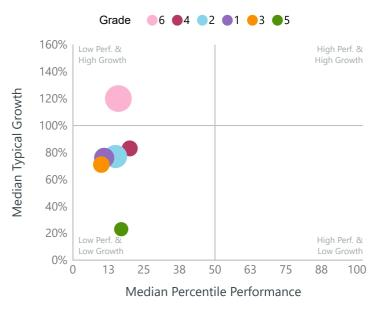
Troost Elementary



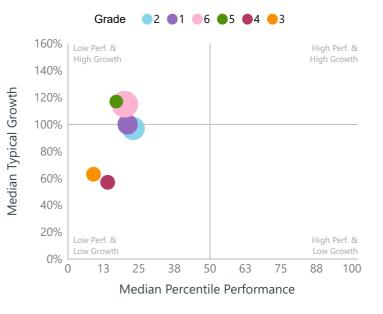


Academic Success

iReady Reading Growth and Performance by Grade

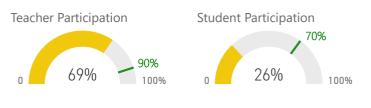






School Climate

The KCPS Stakeholder Survey allows students in grades 3-12 and all teachers to share their perspectives on essential conditions for learning. School participation in this survey is critical.



Discipline



Student Mobility

OSS Per Capita 65.4

Number of OS suspensions per 100 students.





Number of transfers in or out per 100 students enrolled.

Student Attendance

Proportional Attendance

Weighted measure based on student hours with a 90/90 target.

Chronic Absenteeism

Students who miss 10% or more of enrolled school days per year.

Stable Students

Students enrolled in building for entire school year.

Non-OSS Students

78%

Students who were not

OS suspended during

the school year.

62%

