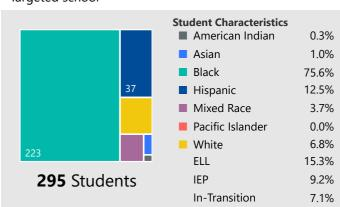
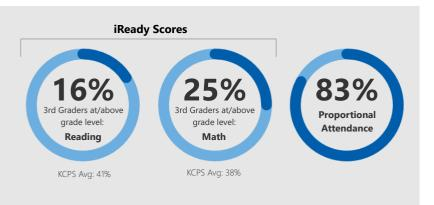


2018-19 school year Targeted school

Faxon Elementary

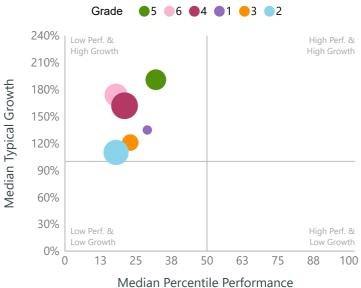


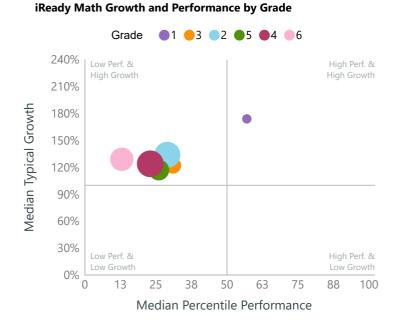




Academic Success

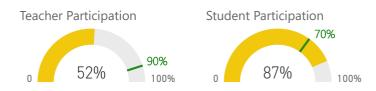
iReady Reading Growth and Performance by Grade





School Climate

The KCPS Stakeholder Survey allows students in grades 3-12 and all teachers to share their perspectives on essential conditions for learning. School participation in this survey is critical.



Discipline

OSS Per Capita

12.7

Number of OS suspensions per 100 students.

Non-OSS Students

Students who were not OS suspended during the school year.

Student Mobility



Churn Rate

58.6

Number of transfers in or out per 100 students enrolled.

Stable Students

64%

Students enrolled in building for entire school year.

Student Attendance

Proportional Attendance

Weighted measure based on student hours with a 90/90 target.

Chronic Absenteeism

Students who miss 10% or more of enrolled school days per year.

