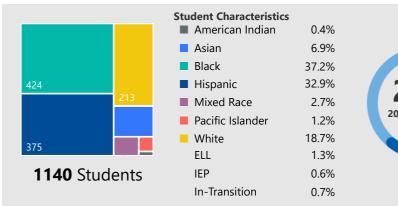


Lincoln

2018-19 school year

College Preparatory Academy







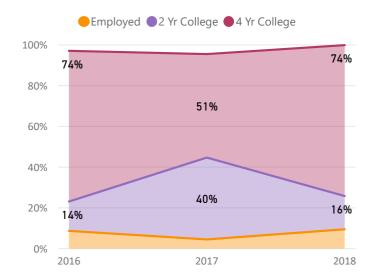




Graduate Success

College & Career Readiness

Post-Grad Placement follows up on graduates from the previous school year 180 days after graduation.



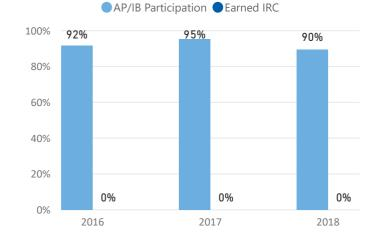
School Climate

The KCPS Stakeholder Survey allows students in grades 3-12 and all teachers to share their perspectives on essential conditions for learning. School participation in this survey is critical.



AP/IB Participation: measures the percent of graduates who completed AP or IB classes.

Earned IRC: measures the percent of CTE graduates who earned industry recognized credentials.



Discipline

OSS Per Capita

4.7

Number of OS suspensions per 100 students.

Non-OSS Students

Students who were not OS suspended during the school year.

Student Mobility



Churn Rate

19.7

Number of transfers in or out per 100 students enrolled.

Stable Students

91%

Students enrolled in building for entire school year.

Student Attendance

Proportional Attendance

Weighted measure based on student hours with a 90/90 target.

Chronic Absenteeism

Students who miss 10% or more of enrolled school days per year.

